

XJTLU LIBRARY USER SURVEY 2018

Survey Report

EXECUTIVE SUMMARY

To access library service quality, Xi'an Jiaotong-Liverpool University (XJTLU) Library conducted the XJTLU Library User Survey 2018 from 27th April to 20th May 2018.

The Library received 1,375 valid responses and over half of the respondents (52%) provided written comments.

The survey consisted of 4 personal information questions, 4 overall performance questions, and 19 core questions to measure library service quality in three dimensions: Library as Place (physical environment), Library Collections and Resource Access, and Library Academic Support Services.

Overall Satisfaction

The results in 2018 showed that 94.7% of the respondents are generally satisfied with Library place, resources and services, maintaining the overall satisfaction rate at the same level as last year. Compared with the results in 2016, it has shown marked increases in the rating of the Library's overall performance in 2017 and 2018.

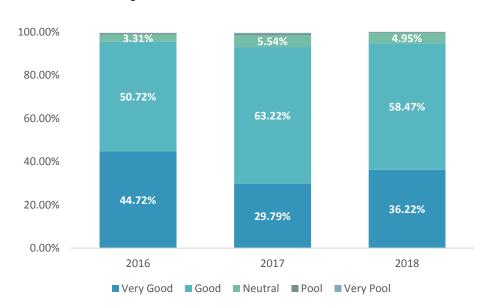


Figure: Overall Satisfaction 2016—2018

Library as Place

Respondents have placed most emphasis on the Library as Place. They visited the Library mainly to study or use library facilities. Results indicated that respondents' perception of the quality of the Library as Place was generally good.

- 83% of the respondents considered the Library to be a good place for individual study, with good decoration, environment and facilities.
- Meanwhile, this dimension saw a continually high gap score in study space provision, WIFI
 connection, air conditioning and noise levels over the past surveys.

- The majority of comments received were related to this area, with a considerable number of negative comments on air conditioning, cleanliness within library space, and some users' improper behaviours.
- In addition, respondents provided a lot of suggestions on library opening hours, space extension and facility upgrade.

Library Collections and Resource Access

Respondents had high expectations in both print collections and e-resources, and many of them utilised library resources frequently. Over the past few years the Library has continued to strengthen its collections, and as a result, the current library print and electronic collections can basically meet users' needs for learning and research.

Comments received in this area mainly focused on the increase of popular books and Chinese books in collections, the increase of available copies, the access speed of library website and e-resources, as well as difficulties in finding the needed resources through the digital library.

Library Academic Support Service

In respondents' perceptions, being able to find their subject resources, and get help from professional librarians and other library academic support services could be important, and most comments received in this area were positive in nature. However, based on the survey and the Library's practical experience, many users were still not aware of the various academic support services available in the Library, especially some new services launched only one or two years ago. As a response to this finding, more communication channels should be developed to further promote the services and introduce the services to users.

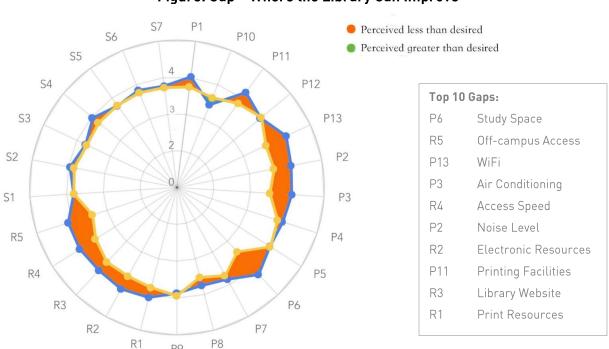


Figure: Gap - Where the Library Can Improve

FULL REPORT

INTRODUCTION

It was the fourth annual survey conducted by Xi'an Jiaotong-Liverpool University (XJTLU) Library. This year, the XJTLU Library User Survey 2018 was sent out to the whole XJTLU community to assess library users' expectations, perceptions and preferences of library services.

The survey consisted of 27 questions in 5 question groups, including 5 core rating questions to measure the quality of library services in three dimensions:

- **Library as Place** physical environment and facilities
- **Library Collections and Resource Access** provision of and access to print and electronic resources through the physical library and library website
- **Library Academic Support Service** provision of library academic support services and their helpfulness

In addition, the survey asked the participants to answer 4 questions on demographic information, 16 possible questions on library use, 1 question on overall satisfaction with the Library, and 2 openended questions to submit their comments and e-mail information. All students and staff of XJTLU were invited via University Communication and WeChat platform to participate in the survey.

RESPONSE STATISTICS

In total, 1813 responses were collected, with 1375 complete and valid responses. The number of responses received is almost equal to that in the 2017 survey, in which 1449 valid responses were received.

The following figures and table display the user groups of respondents and their disciplines:

- 62% of the respondents were female and 38% being male;
- The majority of the respondents were students (96.65%), including 91% local students. Academic staff and professional service staff formed a substantially smaller group of respondents at 2.91%;
- The majority of the respondents were undergraduates (88.73%), with 35.35% being first year students;
- Over 50% of the respondents were from International Business School Suzhou (34.11%) and Department of Mathematical Science (23.85%).

Figure 1: Q1. Your gender

Figure 3: Q3. You are a

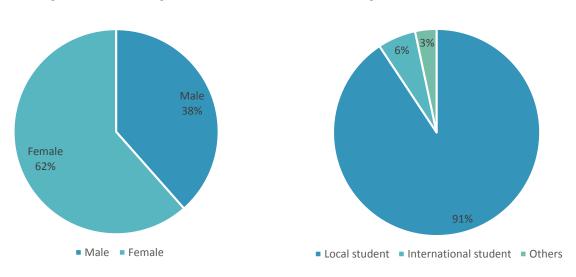


Table 1: Q2. Your position

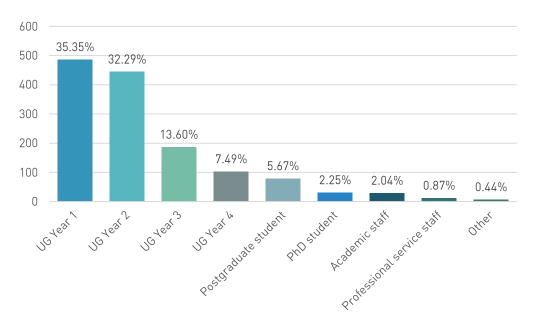


Table 1: Q4. Your department/school/centre

Department	Count	Percentage
International Business School Suzhou	469	34.11%
Mathematical Sciences	328	23.85%
Computer Science and Software Engineering	107	7.78%
Electrical and Electronic Engineering	92	6.69%
Architecture	84	6.11%
English	63	4.58%
Biological Sciences	54	3.93%
Industrial Design	32	2.33%
Urban Planning and Design	31	2.25%
XJTLU-JC School of Film and TV Arts	23	1.67%
Civil Engineering	20	1.45%
Chemistry	19	1.38%
Others	18	1.31%
Environmental Sciences	11	0.80%
Language Centre	11	0.80%
China Studies	6	0.44%
Public Health	3	0.22%
Institute of Leadership and Education Advanced Development	2	0.15%
Chinese Cultural Teaching Centre	1	0.07%
International Relations	1	0.07%
Physical Education Centre	0	0.00%

CORE SURVEY QUESTIONS SUMMARY

Scoring

The core rating questions in the survey asked respondents for their judgement on 2 scales: the desired level of the service they would like to receive (**Importance**), and the actual level of service they perceive to have been provided (**Performance**). The scoring was on a 5-point Likert scale.

To identify factors for improvement, the survey analyses the "**Gap**" value between the importance and performance scores for each variable. Gap score was calculated:

Gap Score = Importance Score - Performance Score

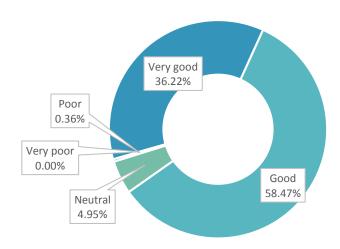
A positive value of the gap score implies a need for improvement. The higher the value is, the more improvement should be made. A negative value indicates that the Library is exceeding the desired expectations of users.

Overall Satisfaction Score

Figure 4 below shows the overall performance score rated by respondents. 94.69% of the respondents considered the overall quality of library service very good (36.22%) or good (58.47%).

"Our library has good facilities and fantastic environment, and the resources are also sufficient."

Figure 4: Q 24. Overall performance for library place, resources and services



Library as Place

Use of Library Space

Figure 5, 6 and 7 show respectively the frequency of the respondents coming into the Library, how long they stayed in the Library, and on which floors they stayed.

- A large percentage of the respondents (71.05%) visited the Library on a daily or weekly basis;
- 8 respondents (0.51%) replied that they never visited the Library, and main reasons include difficulties to find a seat in the Library and preference on studying elsewhere;
- Over half of the respondents (52.29%) usually stayed in the Library for 3 to 5 hours each time, and 19.40% would stay in the Library for 5 to 10 hours;
- Level 3 (46.98%), Level 5 (36.22%) and Level 4 (33.89%) were three most used floors by the respondents.

100 200 300 400 500 600 700 Everyday 27.13% At least once a week 43.93% At least once every two weeks 12.44% At least once every month 9.60% Rarely (i.e. a few times a year) 6.40% Never 0.51%

Figure 5: Q5. How often do you come into the Library?

Figure 6: Q6. How long do you usually stay in the Library each time?

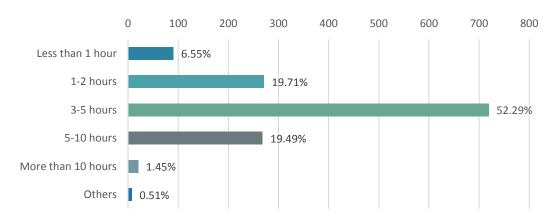
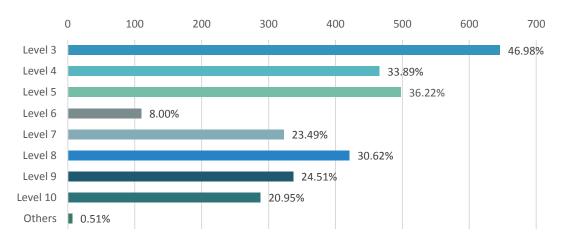


Figure 7: Q7. Where in the Library do you usually visit or stay?



Purpose of Visiting the Library

Respondents usually came to the Library for individual study (83.05%), use printers or scanners (50.04%), to check out or return of materials (41.02%), or to do group study (28.29%).

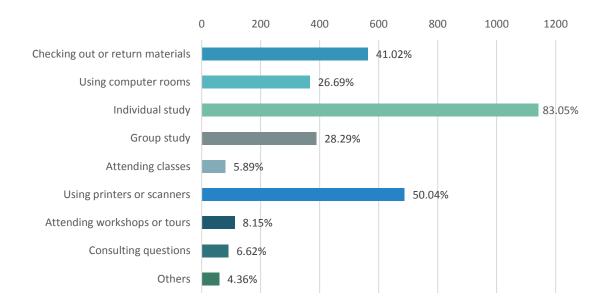


Figure 8: Q9. What are your main purposes for visiting the Library?

What Respondents Believe is Important

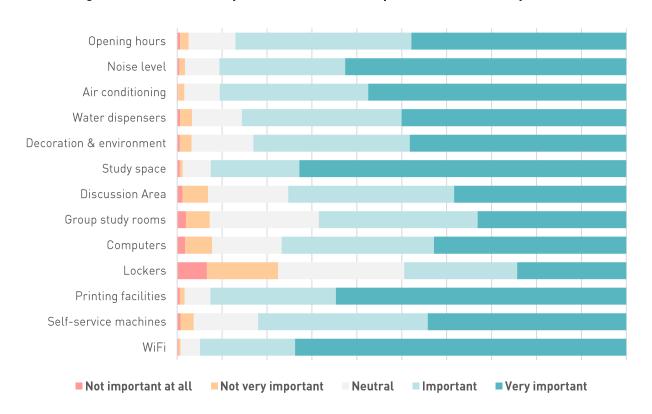
In terms of library space and facilities, among the 13 categories in the survey, 11 were identified with an importance score of 4.00 or higher. In the respondents' perceptions, the most important factors in the area of Library as Place include:

- Wireless access (WIFI)
- Study space
- Printing, scanning and photocopying facilities
- Noise level
- Air conditioning

Table 2: Q10. What Respondents Believe is Important (in the Area of Library as Place)

Importance				
No.	Variable	Mean	Rank	
P13	I can get wireless access (WIFI) in the Library when I need to	4.68	1	
P6	I can always find a study space in the Library when I need to	4.63	2	
P11	Printing, scanning and photocopying facilities in the Library meet my needs	4.55	3	
P2	Noise level in the Library is acceptable	4.51	4	
P3	Air conditioning in the Library meet my needs (temperature)	4.46	5	
P1	The current opening hours are reasonable	4.32	6	
P4	Water dispensers in the Library meet my needs (location, quantity)	4.32	7	
P5	The decoration and the environment of the Library makes me feel comfortable	4.27	8	
P12	Library self-service machines meet my needs (e.g. self-borrowing and returning machine)	4.22	9	
P9	I can find a computer in the Library when I need to	4.10	10	
P7	I can find a place for discussion, eating and drinking in the Library when I need to	4.06	11	
P8	I can find a group study room in the Library when I need to	3.92	12	
P10	I can find a locker in the Library when I need to	3.45	13	

Figure 9: Q10. What Respondents Believe is Important in the Library as Place



How Respondents Believe the Library is Performing

Table 3 shows the performance of each factor related to library space and space rated by the respondents.

"Good environment and convenient self-service devices!"

"It's good overall, except sometimes it's hard to find a place and the 3rd floor is usually cold in winter. Thanks for providing a good environment for us!" The most satisfactory areas include:

- Library decoration and environment
- Library self-service machines
- Computers in the Library

The least satisfactory areas include:

- Study space
- Group study rooms
- Air conditioning

Table 3: Q10. How Respondents Believe the Library is Performing (in the Area of Library as Place)

Performance				
No.	Variable	Mean	Rank	
P5	The decoration and the environment of the Library makes me feel comfortable	4.30	1	
P12	Library self-service machines meet my needs (e.g. self-borrowing and returning machine)	4.26	2	
P9	I can find a computer in the Library when I need to	4.20	3	
P4	Water dispensers in the Library meet my needs (location, quantity)	4.11	4	
P11	Printing, scanning and photocopying facilities in the Library meet my needs	4.03	5	
P1	The current opening hours are reasonable	3.93	6	
P7	I can find a place for discussion, eating and drinking in the Library when I need to	3.90	7	
P2	Noise level in the Library is acceptable	3.84	8	
P13	I can get wireless access (WIFI) in the Library when I need to	3.82	9	
P10	I can find a locker in the Library when I need to	3.74	10	
P3	Air conditioning in the Library meet my needs (temperature)	3.62	11	
P8	I can find a group study room in the Library when I need to	3.60	12	
P6	I can always find a study space in the Library when I need to	3.43	13	

Opening hours
Noise level
Air conditioning
Water dispensers
Decoration & environment
Study space
Discussion area
Group study room
Computers
Lockers
Printing facilities
Self-service machines

Figure 10: Q10. How Respondents Believe the Library is Performing (in the Area of Library as Place)

Where the Library Can Improve

"Overall, wind noise, heating and cooling system, seat occupying and room booking problems should be solved. I believe that you have the capability of doing it. Thank you for your hard work and I want to see the improvement of the Library in the future."

■Not applicable ■Very poor ■Poor ■Neutral ■Good ■Very good

Table 4 displays the gap score in the area of Library as Place. The top 5 areas requiring improvement are:

- Study space
- Wireless access (WiFi)
- Air conditioning
- Noise level
- Printing, scanning and photocopying facilities

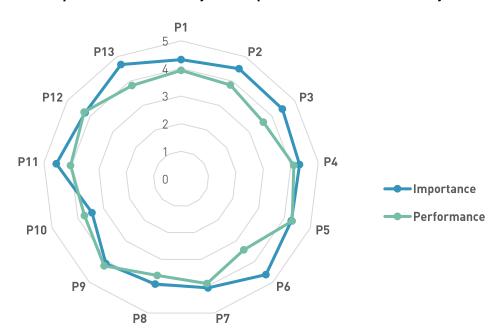


Figure 11: Gap – Where the Library Can Improve (in the Area of Library as Place)

Table 4: Gap – Where the Library Can Improve (in the Area of Library as Place)

Gap			
No.	Variable	Mean	Rank
P6	I can always find a study space in the Library when I need to	1.21	1
P13	I can get wireless access (WIFI) in the Library when I need to	0.85	2
P3	Air conditioning in the Library meet my needs (temperature)	0.84	3
P2	Noise level in the Library is acceptable	0.67	4
P11	Printing, scanning and photocopying facilities in the Library meet my needs	0.52	5
P1	The current opening hours are reasonable	0.38	6
P8	I can find a group study room in the Library when I need to	0.32	7
P4	Water dispensers in the Library meet my needs (location, quantity)	0.21	9
P7	I can find a place for discussion, eating and drinking in the Library when I need to	0.15	9
P5	The decoration and the environment of the Library makes me feel comfortable	-0.03	10
P12	Library self-service machines meet my needs (e.g. self-borrowing and returning machine)	-0.04	11
P9	I can find a computer in the Library when I need to	-0.10	12
P10	I can find a locker in the Library when I need to	-0.29	13

Library Resources

Frequency of Library Resource Usage

Print Resources

Figure 12 shows the frequency of library print resource usage.

Over half of the respondents used library print resources once or more than once a week, with 10.47% of them making usage of library print resources every day.

52 respondents (3.78%) never used library print resources. Half of them either prefer using electronic resources or do not need using print resources. 22 of them claimed that they can access their needed print materials from other sources.

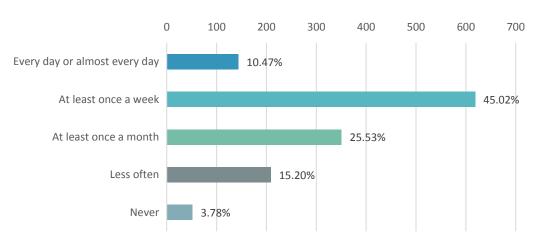


Figure 12: Q11. How often do use library print resources?

• Electronic Resources

Figure 13 shows the frequency of library electronic resource usage.

11.92% of the respondents used library electronic resources through library website every day or almost every day. 35.64% and 33.45% of the respondents used library electronic resources at least once a week and at least once a month respectively.

A small percentage (1.53%) of the respondents never used the Library's electronic resources. Main reasons include preference on print resources (9 respondents) and preference on using Google and Baidu to find needed materials (8 respondents). There are also 5 respondents who did not know where to find their needed materials through the Library's electronic collection.



Figure 13: Q13. How often do use library electronic resources?

Purpose of Visiting Library Website

The majority of the respondents (73.75%) visited library website to search DISCOVER for their needed materials. Over half of the respondents would use library databases (56.61%) or view past exam papers (54.69%). Respondents would also search library catalogue (46.04%), book group study rooms (27.85%), or visit LibGuides (15.49%).

Less respondents would use LibCal to register for library workshops (9.38%) or use the online reference service through LibAnswers (5.38%) when visiting library website. It may indicate that the library training calendar and the LibAnswers platform are not very visible on library website and may lack public promotion and awareness.

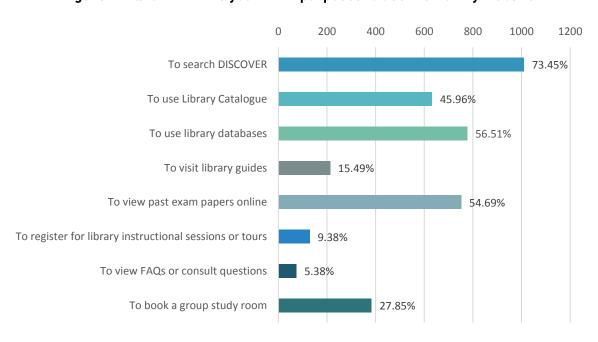


Figure 14: Q15. What are your main purposes to use the library website?

What Respondents Believe is Important

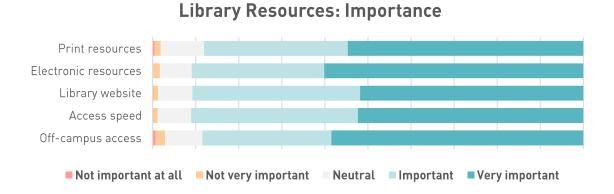
In terms of library resources, respondents believed that good library collections which support learning, teaching and research, seamless and speedy access to resources, as well as a user-friendly library website are almost of equal importance. It can also be concluded that access to electronic resources have becoming increasingly important for library users.

The importance of each factor is listed in Table 5 below.

Table 5: Q16. What Respondents Believe is Important (in the Area of Library Collections and Resource Access)

Importance				
No.	Variable	Mean	Rank	
R2	Library electronic resources (e.g., databases, eBooks) meet my learning (teaching) and research needs	4.49	1	
R4	The access speed of library electronic resources is acceptable	4.46	2	
R5	When I am away from campus I can easily access the Library resources I need (through VPN or ezproxy).	4.43	3	
R3	The library website is user-friendly (e.g., interface, functionalities)	4.41	4	
R1	Library print resources (e.g., print books, print journals) meet my learning (teaching) and research needs	4.40	5	

Figure 15: Q16. What Respondents Believe is Important (in the Area of Library Collections and Resource Access)



How Respondents Believe the Library is Performing

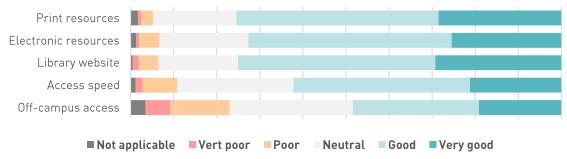
Table shows the performance of each factor related to library resources rated by respondents. The access speed of library e-resources and off-campus access are relatively less satisfactory.

Table 6: Q16. How Respondents Believe the Library is Performing (in the Area of Library Collections and Resource Access)

Performance				
No.	Variable	Mean	Rank	
R1	Library print resources (e.g., print books, print journals) meet my learning (teaching) and research needs	4.01	1	
R3	The library website is user-friendly (e.g., interface, functionalities)	3.97	2	
R2	Library electronic resources (e.g., databases, eBooks) meet my learning (teaching) and research needs	3.93	3	
R4	The access speed of library electronic resources is acceptable	3.73	4	
R5	When I am away from campus I can easily access the Library resources I need (through VPN or ezproxy)	3.44	5	

Figure 16: Q16. How Respondents Believe the Library is Performing (in the Area of Library Collections and Resource Access)

Library Resources: Performance



Where the Library Can Improve

When calculating the gap value between the importance and performance scores for each variable related to library resources, it is identified that the access speed and off-campus access of library e-

resources are two aspects which need most improvement. The Library could also consider to optimise its collections.

In addition, many respondents mentioned about their difficulties in finding the needed resources from the digital library, which, as far as the Library is concerned, could actually be solved by better promotion on certain e-resources and more instructions and guidance on skills of smart searching using library searching systems or databases.

"We strongly urge the extension of more extracurricular resources."

"There are many good library examples for eresources, including ILL. It's better to make the XJTLU library webpage easy for users to find the solutions in the first places."

"It is difficult for us to use the sources in lib when we are not in lib. The access speed is too slow."

Figure 17: Gap – Where the Library Can Improve (in the Area of Library Collections and Resource Access)

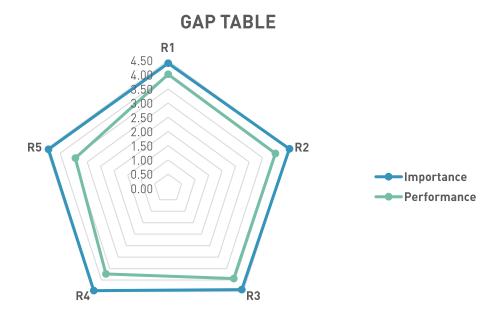


Table 7: Gap – Where the Library Can Improve (in the Area of Library Collections and Resource Access)

Gap			
No.	Variable	Mean	Rank
R5	When I am away from campus I can easily access the Library resources I need (through VPN or ezproxy)	1.00	1
R4	The access speed of library electronic resources is acceptable	0.73	2
R2	Library electronic resources (e.g., databases, eBooks) meet my learning (teaching) and research needs	0.56	3
R3	The library website is user-friendly (e.g., interface, functionalities)	0.44	4
R1	Library print resources (e.g., print books, print journals) meet my learning (teaching) and research needs	0.39	5

Library Academic Support Service

What Respondents Believe is Important

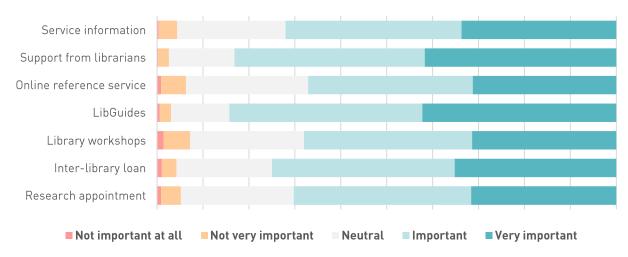
In terms of library academic support service, students had higher expectations on being able to get research guidance online and getting help and support for their learning or research from librarians (Table 8).

Table 8: Q17. What Respondents Believe is Important (in the Area of Library Academic Support Service)

Importance				
No.	Variable	Mean	Rank	
S4	I can find subject resources or research guidance through library guides (LibGuides)	4.23	1	
S2	I can get help from librarians when I need support for my learning or research	4.22	2	
S6	Inter-library loan service meets my research needs	4.05	3	
S1	I am informed about library academic support services (e.g., library workshops, research appointment) through different channels	4.01	4	
S7	(Booking a) Research appointment service solves my queries in research	3.96	5	
S3	I can get my needed answers through library FAQs or sending tickets (LibAnswers/OTRS)	3.91	6	
S5	Library workshops and courses help me with my learning or research	3.91	7	

Figure 18: Q17. What Respondents Believe is Important (in the Area of Library Academic Support Service)





How Respondents Believe the Library is Performing

"I personally do not seem to be familiar with several points from the library academic support services, perhaps introduce them more often to library users such as myself."

"And the service that Library provided is not so clear to Year1 students, such as the research appointment I have met in above questions. We may miss the chance to do better in academic performance." Respondents were generally satisfied with the Library's academic support services. However, those who choose "Not Applicable" indicated that large number of respondents never used such kind of services before. Additionally, based on the Library's practical experience, many users were still not aware of the various academic support services available in the Library, especially some new services launched only one or two years ago.

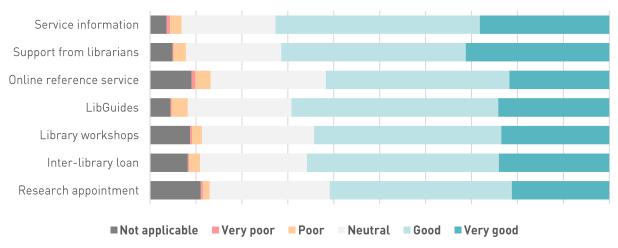
Thus, the Library might expend communication and promotion channels to increase users' awareness of library academic support services.

Table 9: Q17. How Respondents Believe the Library is Performing (in the Area of Library Academic Support Service)

Performance				
No.	Variable	Mean	Rank	
S2	I can get help from librarians when I need support for my learning or research	4.05	1	
S1	I am informed about library academic support services (e.g., library workshops, research appointment) through different channels	4.01	2	
S6	Inter-library loan service meets my research needs	3.95	3	
S4	I can find subject resources or research guidance through library guides (LibGuides)	3.94	4	
S5	Library workshops and courses help me with my learning or research	3.93	5	
S7	(Booking a) Research appointment service solves my queries in research	3.90	6	
S3	I can get my needed answers through library FAQs or sending tickets (LibAnswers/OTRS)	3.86	7	

Figure 19: Q17. How Respondents Believe the Library is Performing (in the Area of Library Academic Support Service)





Where the Library Can Improve

Almost all categories reveal small gaps, and the respondents who did use the services generally considered it important and satisfactory. Table 10 reports the gap values for the categories.

Figure 20: Gap – Where the Library Can Improve (in the Area of Library Academic Support Service)

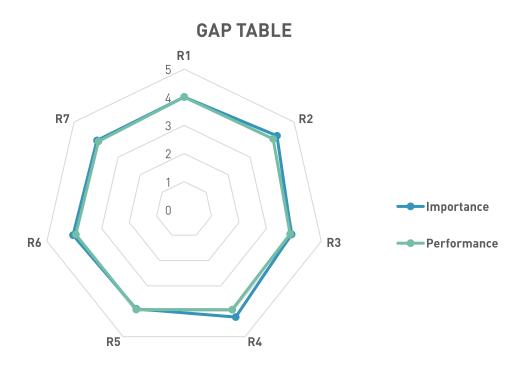


Table 10: Gap – Where the Library Can Improve (in the Area of Library Academic Support Service)

Gap			
No.	Variable	Mean	Rank
S4	I can find subject resources or research guidance through library guides (LibGuides)	0.29	1
S2	I can get help from librarians when I need support for my learning or research	0.17	2
S6	Inter-library loan service meets my research needs	0.10	3
S7	(Booking a) Research appointment service solves my queries in research	0.06	4
S3	I can get my needed answers through library FAQs or sending tickets (LibAnswers/OTRS)	0.05	5
S1	I am informed about library academic support services (e.g., library workshops, research appointment) through different channels	0.00	6
S5	Library workshops and courses help me with my learning or research	-0.02	7

Responses from Academic Staff

There are 28 (out of 747) academic staff participated in the survey, and they were asked a few more questions related to library academic support services. Since the responses from academic staff were limited, their replies and feedbacks were not analysed in the report. Instead, the Library will try to meet them one by one to collect further details about their expectations on and perceptions of library academic support services.

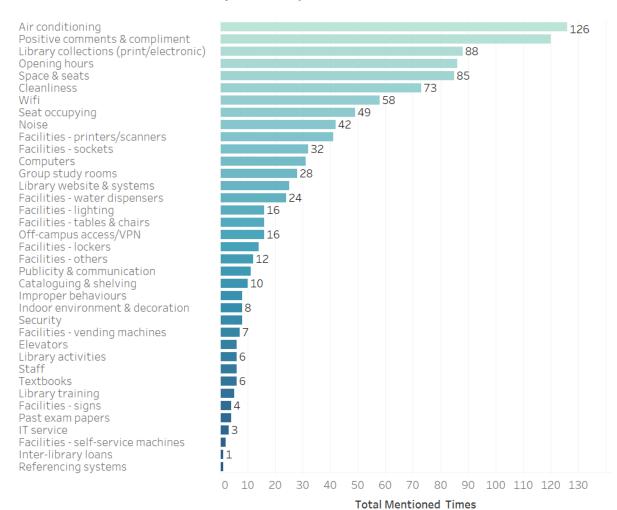
COMMENTS

52% of the respondents have provided over 1,000 pieces of written comments. Among all comments, problems about air conditioning (temperature and noise) were mentioned the most for 126 times, followed by 120 pieces of positive comments and compliment toward the Library. Library print and electronic resources, opening hours, space and seats, as well as the cleanliness problems are also the focuses of the respondents' attention. Besides, it can be seen that 30% of the comments were made around library facilities such as printers, sockets, water dispensers, lighting, etc. The topics of the comments received are listed in the following figures.

Figure 21: Keywords in Comments



Figure 22: Topics of Comments



Appendix I: XJTLU Library User Survey 2018

XJTLU Library User Survey 2018

Ш			

Section A: Distribution of Users	
Q1. Your gender: Female Male	
Q2. Your position: UG Year 1 UG Year 2 UG Year 3 UG Year 4 Postgraduate student PhD student Academic staff Professional service staff Other Other	
Q3. You are a Local student International student	



A4. Your department/school/centre:	
Architecture	
Biological Sciences	
Chemistry	
China Studies	
Chinese Cultural Teaching Centre	
Civil Engineering	
Computer Science and Software Engineering	
Electrical and Electronic Engineering	
English	
Environmental Sciences	
Industrial Design	
Institute of Leadership and Education Advanced Development	
International Business School Suzhou	
International Relations	
Language Centre	
Mathematical Sciences	
Physical Education Centre	
Public Health	
Urban Planning and Design	
XJTLU-JC School of Film and TV Arts	
Section B: Library as Place	
Q4. How often do you come into the Library?	_
Everyday	
At least once a week	
At least once every two weeks	
At least once every month	
Rarely (i.e. a few times a year)	
Never	



Q5. How long do you usually stay in the library each time?	
Less than 1 hour	
1 - 2 hour	
3 - 5 hour	
5 - 10 hour	
More than 10 hour	
Q6. Where in the Library do you usually visit or stay? (Multiple choices)	
Level 3	
Level 4	
Level 5	
Level 6	
Level 7	
Level 8	
Level 9	
Level 10	
Q7. Why don't you come into the Library?	
I prefer studying in lecture rooms or my dorm.	
It is hard to find a seat in the Library.	
The environment of the Library makes me feel uncomfortable.	
It is too noisy in the Library.	
Other	
Other	
Q8. What are your main purposes for visiting the library? (Multiple	
choices)	
Checking out or return materials	
Using computer rooms	
Individual study	
Group study	

	Attending classes
	Using printers or scanners
Attending library instruct	tional sessions or workshops or tours
	Consulting questions
	Other
Other	
Q9.	
Please tell us how important the following are have performed:	e to you and how well we
* The left scale indicates how important the f	following are to you (the
above scale on mobile phone)	
* The right scale indicates how well XJTLU I (the below scale on mobile phone)	Library has performed
(the below scale on mobile phone)	
* If you never visit the Library, select "Not a scales (the below scale on mobile phone).	pplicable" in the right
	Not Very Not very important important Important important at all
The current opening hours are reasonable	important Important Neutral important at all
Noise level in the Library is acceptable	
Air conditioning in the Library meet my needs (temperature)	
Water dispensers in the Library meet my needs (location, quantity)	
The decoration and the environment of the Library makes me feel	
comfortable	
I can always find a study space in the Library when I need to	
I can find a place for discussion, eating and drinking in the Library when I need to	
I can find a group study room in the Library when I need to	
I can find a computer in the Library when I need to	



	Not Very Not very important important Important Neutral important at all
I can find a locker in the Library when I need to	
Printing, scanning and photocopying facilities in the Library meet my needs	
Library self-service machines meet my needs (e.g. self-borrowing and returning machine)	
I can get wireless access (WIFI) in the Library when I need to	,
Q10.	
Please tell us how important the following a have performed:	re to you and how well we
* The left scale indicates how important the above scale on mobile phone)	following are to you (the
* The right scale indicates how well XJTLU (the below scale on mobile phone)	Library has performed
* If you never visit the Library, select ''Not scales (the below scale on mobile phone).	applicable'' in the right
Very good	Not Good Neutral Poor Very poor applicable
The current opening hours are reasonable	
N: 1 1: 4 12	
Noise level in the Library is acceptable	
Air conditioning in the Library meet my needs (temperature)	
Air conditioning in the Library meet my needs	
Air conditioning in the Library meet my needs (temperature) Water dispensers in the Library meet my needs (location,	
Air conditioning in the Library meet my needs (temperature) Water dispensers in the Library meet my needs (location, quantity) The decoration and the environment of the Library	
Air conditioning in the Library meet my needs (temperature) Water dispensers in the Library meet my needs (location, quantity) The decoration and the environment of the Library makes me feel comfortable I can always find a study space in the Library when I	
Air conditioning in the Library meet my needs (temperature) Water dispensers in the Library meet my needs (location, quantity) The decoration and the environment of the Library makes me feel comfortable I can always find a study space in the Library when I need to I can find a place for discussion, eating and drinking in	
Air conditioning in the Library meet my needs (temperature) Water dispensers in the Library meet my needs (location, quantity) The decoration and the environment of the Library makes me feel comfortable I can always find a study space in the Library when I need to I can find a place for discussion, eating and drinking in the Library when I need to I can find a group study room in the Library when I need	
Air conditioning in the Library meet my needs (temperature) Water dispensers in the Library meet my needs (location, quantity) The decoration and the environment of the Library makes me feel comfortable I can always find a study space in the Library when I need to I can find a place for discussion, eating and drinking in the Library when I need to I can find a group study room in the Library when I need to	



Very good Good Neutral Poor Very poor Library self-service machines meet my needs (e.g. self-borrowing and returning machine) I can get wireless access (WIFI) in the Library when I	Not applicable
need to	
Section C: Library Resources	
Q11. How often do you use Library print resources (e.g., print books, print journals)?	
Every day or almost every day	
At least once a week	
At least once a month	
Less often	
Never	
Q12. Why don't you use Library print resources? (Multiple choices)	
I prefer using electronic resources.	
I don't need print resources for my learning (teaching) and research.	
I don't know how/where to find my needed print materials in the Library.	
I have other sources to get my needed print materials.	
My needed print materials cannot be found in library collections.	
Other	
Other	
Q13. How often do you use Library electronic resources (e.g., DISCOVER, databases, ebooks) through library website?	
Every day or almost every day	
At least once a week	
At least once a month	
Less often	
Never	



Q14. Why don't you use XJTLU Library electronic resources? (Multiple choices)	
I prefer using print resources.	
I don't need electronic resources for my learning (teaching) and research.	
I don't know how/where to find my needed electronic materials in the Library.	
I prefer using Google or Baidu to find my needed electronic materials.	
I have access to electronic resources of other libraries.	
My needed electronic materials cannot be found in library collections.	
The access speed of Library electronic resources are too low.	
Other	
Other	
O15 What are more main more to a sea the library make 409 (Markin).	
Q15. What are your main purposes to use the library website? (Multiple Choices)	
To search DISCOVER (for my needed materials).	
To use Library Catalogue (to search for/reserve/renew books, or recommend new books).	
To use library databases.	
To visit library guides (through LibGuides).	
To view past exam papers online.	
To register for library instructional sessions or workshops or tours (through LibCal).	
To view FAQs or consult questions (through LibAnswers).	
To book a group study room.	
Other	
Other	



Q16.	
Please tell us how important the following an have performed:	re to you and how well we
* The left scale indicates how important the above scale on mobile phone)	following are to you (the
* The right scale indicates how well XJTLU (the below scale on mobile phone)	Library has performed
* If you never use library website or any type in the following, select "Not applicable" corn scales (the below scale on mobile phone).	
	Not Very Not very important
Library print resources (e.g., print books, print journals) meet my learning (teaching) and research needs	important Important Neutral important at all
Library electronic resources (e.g., databases, eBooks) meet my learning (teaching) and research needs	
The library website is user-friendly (e.g., interface, functionalities).	
The access speed of library electronic resources is acceptable.	
When I am away from campus I can easily access the Library resources I need (through VPN or ezproxy).	
Q17.	
Please tell us how important the following an have performed:	re to you and how well we
* The left scale indicates how important the above scale on mobile phone)	following are to you (the
* The right scale indicates how well XJTLU (the below scale on mobile phone)	Library has performed
* If you never use library website or any type in the following, select "Not applicable" corn scales (the below scale on mobile phone).	
Very good Library print resources (e.g., print books, print journals)	Good Neutral Poor Very poor applicable
meet my learning (teaching) and research needs Library electronic resources (e.g., databases, eBooks) meet my learning (teaching) and research needs	



	Very Not good Good Neutral Poor Very poor applicable
The library website is user-friendly (e.g., interface, functionalities).	
The access speed of library electronic resources is acceptable.	
When I am away from campus I can easily access the Library resources I need (through VPN or ezproxy).	
Section D: Library Academic Suppor	rt Services
Q18.	
Please tell us how important the follow have performed:	ring are to you and how well we
* The left scale indicates how importar above scale on mobile phone)	nt the following are to you (the
* The right scale indicates how well XJ (the below scale on mobile phone)	TLU Library has performed
* If you haven't used/heard of any of the ''Not applicable'' in the right scales (the	
I am informed about library academic support service library workshops, research appointment) through di	important Important Neutral important at all es (e.g.,
I can get help from librarians when I need support for my le or re	earning esearch
I can get my needed answers through library FAQs or stickets (LibAnswers/	
I can find subject resources or research guidance through guides (Libo	*
Library workshops and courses help me with my lear	esearch
Inter-library loan service meets my research	h needs
(Booking a) Research appointment service solves my qu	eries in esearch



Q19.	
Please tell us how important the follow have performed:	ving are to you and how well we
* The left scale indicates how important above scale on mobile phone)	nt the following are to you (the
* The right scale indicates how well XJ (the below scale on mobile phone)	TTLU Library has performed
* If you haven't used/heard of any of t ''Not applicable'' in the right scales (th	ne below scale on mobile phone).
	Very Not good Good Neutral Poor Very poor applicable
I am informed about library academic support services (e.g., library workshops, research appointment) through different channels	
I can get help from librarians when I need support for my learning or research	
I can get my needed answers through library FAQs or sending tickets (LibAnswers/OTRS)	
I can find subject resources or research guidance through library guides (LibGuides)	
Library workshops and courses help me with my learning or research	
Inter-library loan service meets my research needs	
(Booking a) Research appointment service solves my queries in research	
Q20. Have you interacted with your liaison lib emails/phone/any other means) before	
chians/phone/any other means) before	Yes
	No
Q21. What are your main purposes contacting (Multiple choices)	your liaison librarian?
	Finding research literature
	Access of library resources
	Teaching support
	Inter-library loan service
	General reference queries
	Book acquisition



Othe	er	
Other		
Q22. What would you contact your liaison librarian for if you would like to interact with them in future? (Multiple choices)		
Literature searching support	rt [
Advice on the use of library resource	28	
Inter-library loan service	e [
Teaching support	rt [
General reference querie	es [
Book acquisition	n [
Othe	er	
Other		
Q23. Would you recommend your students to learn more about information skills for research through the Library's virtual (online) learning platform?		
* Enter your comments or suggestions (if any) in the text box below.		
Ye	es [
N	o [



* Enter your	comments or suggestions (if any) i	n the text box below	··
			Yes
			No 📋
Dloggo toll 11	s how important the following ar	to you and how w	ell we
	_	•	CII WC
have perfor	_	•	en we
have perfor	_		
have perfor	med:		
* The left so above scale	med: cale indicates how important the f on mobile phone)	ollowing are to you	ı (the
* The left so above scale * The right	med: cale indicates how important the f	ollowing are to you	ı (the
* The left so above scale * The right	med: cale indicates how important the for mobile phone) scale indicates how well XJTLU I	ollowing are to you ibrary has perfor	u (the med Not very important
* The left so above scale * The right (the below s	med: cale indicates how important the for mobile phone) scale indicates how well XJTLU I	ollowing are to you	u (the med Not Not very important
* The left so above scale * The right (the below s	med: cale indicates how important the foundation on mobile phone) scale indicates how well XJTLU I cale on mobile phone)	ollowing are to you ibrary has perfor	u (the med Not very important
* The left so above scale * The right (the below s	med: cale indicates how important the fon mobile phone) scale indicates how well XJTLU I cale on mobile phone)	ollowing are to you ibrary has perfor	u (the med Not very important
* The left so above scale * The right (the below s am informed about	cale indicates how important the fon mobile phone) scale indicates how well XJTLU I cale on mobile phone) library academic support services through different channels t prompt reference service when I need to s and courses help me with my learning or	ollowing are to you ibrary has perfor	u (the med Not very important
* The left so above scale * The right (the below series) am informed about	cale indicates how important the fron mobile phone) scale indicates how well XJTLU I cale on mobile phone) library academic support services through different channels t prompt reference service when I need to	ollowing are to you ibrary has perfor	u (the med Not very important
* The left so above scale * The right (the below s am informed about I can ge	cale indicates how important the fon mobile phone) scale indicates how well XJTLU I cale on mobile phone) library academic support services through different channels t prompt reference service when I need to s and courses help me with my learning or	ollowing are to you ibrary has perfor	u (the med Not very important
* The left so above scale * The right (the below s am informed about I can get	cale indicates how important the fon mobile phone) scale indicates how well XJTLU I cale on mobile phone) library academic support services through different channels t prompt reference service when I need to s and courses help me with my learning or research	ollowing are to you ibrary has perfor	u (the med Not very important
* The left so above scale * The right (the below seam informed about I can get Library workshop I can get	cale indicates how important the fon mobile phone) scale indicates how well XJTLU I cale on mobile phone) library academic support services through different channels t prompt reference service when I need to s and courses help me with my learning or research support for my teaching from the Library	ollowing are to you ibrary has perfor	u (the med Not very important



Q23.			
Please tell us how important the follow have performed:	ing are to you and how well we		
* The left scale indicates how important the following are to you (the above scale on mobile phone)			
* The right scale indicates how well XJTLU Library has performed (the below scale on mobile phone)			
I am informed about library academic support services through different channels	Very good Good Neutral Poor Very poor applicable		
I can get prompt reference service when I need to			
Library workshops and courses help me with my learning or research			
I can get support for my teaching from the Library			
Inter-library loan service meets my research needs			
The academic liaison and reference librarians are professional and helpful			
Section E: Overall Satisfaction & Comments			
Q24. Overall performance for Library place	_		
	Very good		
	Good		
	Neutral		
	Poor Very poor		
Q25. Please leave any comments about XJ			
facilities, resources, or services:			



Q26. Would you consider joining the XJTLU Library advisory group to provide suggestions for us? Yes@Enter your e-mail in the next question, we will reach you for more opinions@			·- · · · · · · · · · · · · · · · · · ·		
Q27. Please enter your email to take part in the lucky draw! Thank you for your participation. If you have any questions or comments about the	Q26.				
Thank you for your participation. If you have any questions or comments about the					
Thank you for your participation. If you have any questions or comments about the	Q27.	Please enter your email to take part in the lucky draw!			